2003 Trauma in Wyoming

Top Reported Causes of Trauma - All Ages

MV Incidents All (4,328)	42.0%
Fall All Heights (2,979)	28.9%
Assault (416)	4.0%
Altercation (326)	3.2%
Sports (176)	1.7%
Motorcycle (175)	1.7%
Equestrian (158)	1.5%
Skiing (135)	1.3%
ATV Non Traffic (92)	0.9%
Struck by Object Non-Violent (91)	0.9%
Snowmobile (76)	0.7%
Burns Thermal/Chemical/Scald (74)	0.7%
Bicyclists Non Traffic (66)	0.6%
Firearm Self Inflicted (53)	0.5%
Stabbing (42)	0.4%
Rodeo (41)	0.4%
Construction Accident (35)	0.3%
Equipment (33)	0.3%
Machinery (25)	0.2%
Water Accidents All (24)	0.2%
Intoxication (22)	0.2%
Poisoning All (22)	0.2%
Firearm Other (21)	0.2%
Struck by Person Non Violent (20)	0.2%
Medical (19)	0.2%
Bite Dog (18)	0.2%
Strangulation (12)	0.1%
Assault Sexual (11)	0.1%
Explosion (11)	0.1%
Smoke Inhalation (11)	0.1%
Firearm Assault (10)	<0.1%
Airplane (8)	<0.1%
Diving (8)	<0.1%
Drowning (8)	<0.1%
Train (8)	<0.1%
Excessive Heat/Cold (7)	<0.1%
Bite Snake (5)	<0.1%
Building Collapse (5)	<0.1%
Pedestrian (5)	<0.1%
Climbing (4)	<0.1%
Electrocution (4)	<0.1%
Bite Other (3)	<0.1%
Venomous Animal (1)	<0.1%
Lightning (2)	<0.1%
Fireworks (1)	<0.1%
Mechanical Suffocation (1)	<0.1%
Weather (1)	<0.1%
Other *Misc. or not specified in data (700)*	6.8%

Trauma Related by Gender

Female (4,815)	47.47%
Male (5,350)	52.6%

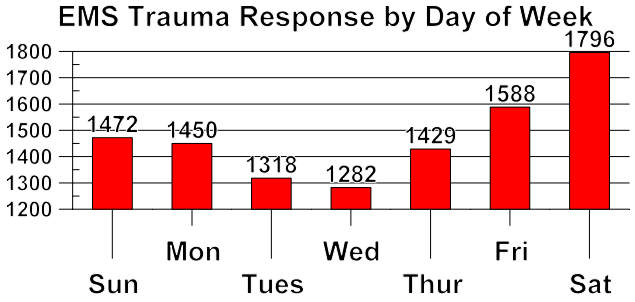

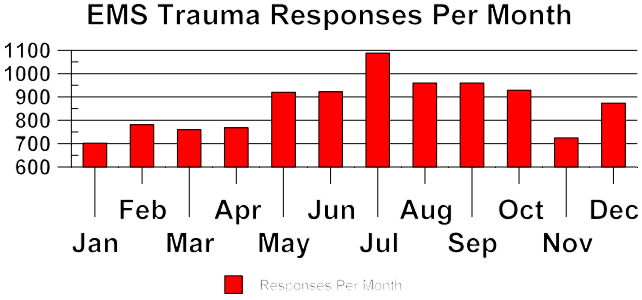

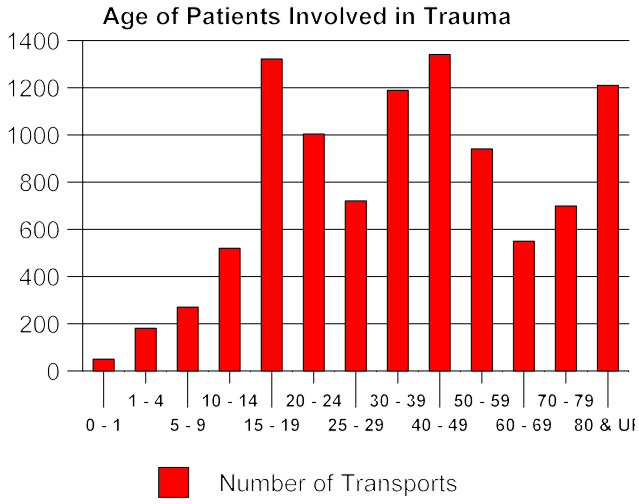

2003 Medical Conditions EMS Responds To

Note: Patients may have more than one medical condition listed

Chest Pain (2,298) 9.1%
General Weakness (1,648) 6.6%
Difficulty Breathing Dyspnea (1,645) 6.5%
Abdominal Pain (1,248) 5.0%
Seizure (1,203) 4.8%
Nausea/Vomiting (1,088) 4.3%
Psychological/Emotional (1,074) 4.3%
Diabetic Problem (912) 3.6%
Non specified
Respiratory Problems (859) 3.4%
Decreased Level of
Consciousness (750) 3.0%
Cardiac Non Specified (741) 2.9%
Acute Alcohol Intoxication (589) 2.3%
CVA-Stroke/TIA (560) 2.2%
Back Pain No Trauma (539) 2.1%
Drug Overdose (532) 2.1%
Syncope (518) 2.1%
Vertigo (459) 1.8%
Cancer (414) 1.6%
Headache (388) 1.5%
Cardiac Arrest (357) 1.4%
Chronic Obstructive
Pulmonary Dis(354) 1.4%
Fever Elevated Temp (335) 1.3%
Unconsciousness (320) 1.3%
Cardiac Rhythm Event (316) 1.3%
GI Bleed (227) 0.9%
Non Ambulatory (219) 0.9%
Pneumonia (200) 0.8%
Diarrhea (187) 0.7%
Acute Abdomen (137) 0.5%
Allergic Reaction (117) 0.5%
Urinary Tract Infections (116) 0.5%
Pregnancy (115) 0.5%
Respiratory Arrest (113) 0.4%
Obstetrical/Gynecological (110) 0.4%
Congestive Heart Failure (105) 0.4%
Choking/Airway Obstruction (79) 0.3%
Medical Related Trauma (78) 0.3%
Paralysis (56) 0.2%
Poisoning (55) 0.2%
Hypothermia (54) 0.2%
Terminal Illness (44) 0.2%
Pregnancy Childbirth (40) 0.2%
Shock Septic (36) 0.1%
Immunocompromised (31) 0.1%
Shock - Hypovolemic (29) 0.1%
Eye Pain (23) 0.1%
Heat Emergency (19) 0.1%
Ear Pain (14) 0.1%

Pregnancy Miscarriage (13) 0.1%

Respiratory Obstruction (12) . . . . . <0.1%
Anaphylaxis Shock (5) . . . . . <0.1%
Ulcerations (5) . . . . . <0.1%
Shock Neurogenic (3) . . . . . <0.1%
Shock Cardiogenic (2) . . . . . <0.1%

Other *not specified/non categorized in data entry* (3,748) 14.9%
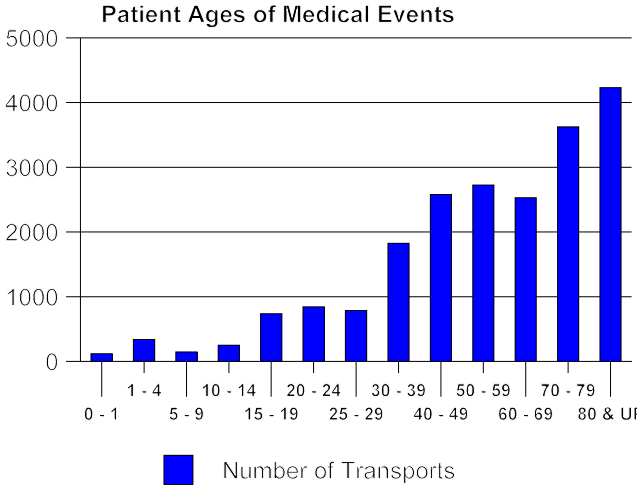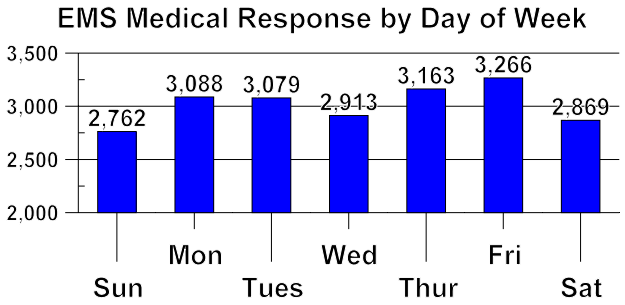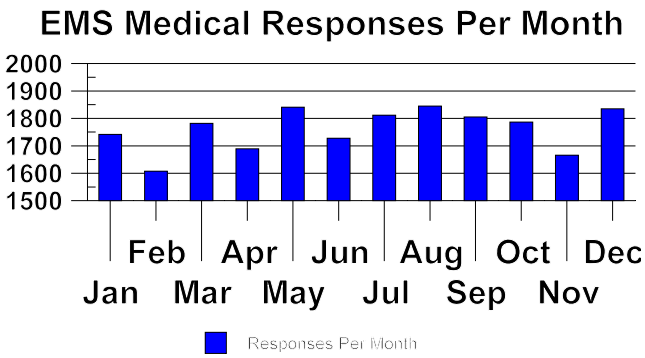
Medical Transports by Sex
Female (10,498) 50.3%
Male (10,362) 49.7%